# Corporate Governance and Performance of Financial Institutions in Pakistan: A Comparison between Conventional and Islamic Banks in Pakistan

RAMIZ UR REHMAN and INAYAT ULLAH MANGLA

#### INTRODUCTION

Corporate Governance refers to the way an organisation is directed, administrated or controlled. It includes the set of rules and regulations that affect the manager's decision and contribute to the way company is perceived by the current and potential stakeholders. The corporate governance structure specifies the distribution of rights and responsibilities among different participants in the corporation such as; boards, managers, shareholders and other stakeholders and spells out the rules and procedures and also decision-making assistance on corporate affairs. By doing this, it also provides the structure through which the company's objectives are set and the means of obtaining those objectives and monitoring performance. Corporate governance may be the ways of bringing the interests of investors and managers into line and ensuring that firms are run for the benefit of investors.

Effective corporate governance mobilises the capital annexed with the promotion of efficient use of resources both within the company and the larger economy. It also assists in attracting lower cost investment capital by improving domestic as well as international investor's confidence. Good corporate governance ensures the accountability of the management and the Board. The Board of directors will also ensure legal compliance and take impartial decisions for the betterment of the business. It is understood that efficient corporate governance will make it difficult for corrupt practices to develop and take root, though it may not eradicate them immediately.

Corporate governance swivel around some important aspects such as Role of board of directors, Basic structure of board of directors, its remuneration, Ownership of director, Availability of freedom to an enterprise, Role of services of institutional directors, Accountability of member of BoD, Financial reporting, Institutionalisation of audit functions and linkage with shareholders. Good corporate governance can add value

Ramiz ur Rehman <ramiz\_rehman@hotmail.com> is Assistant Professor of Finance, Lahore Business School, The University of Lahore, Lahore. Inayat Ullah Mangla <inayat.mangla@wmich.edu> is Visiting Senior Fellow, Lahore School of Economics, Lahore / Western Michigan University, Kalamazoo, USA.

to developing sound corporate management and enriching the results of corporate entities for society in general and shareholders in particular to be the beneficiaries.

The developed countries like US, UK, Germany, Hong Kong and etc. have developed different models of corporate governance which now implemented there in true spirit. The World Bank also showed interest in this topic and developed a World Governance Index (WGI). The objective of this index is to evaluate the corporate performance of different countries on the basis of Regulations, Corruption and Rule of Law. The results of the index showed that the performer in corporate governance was Germany with a score of 90.8 percent and worst performer is Bangladesh with a score of 24.3.

Given the state of the economy of Pakistan in 2010, troubled as it is; ideally it would be more desirable to look at the governance issues at macro level for Pakistan. The financial and administrative turn-around of eight loss-making public sector entities is the biggest challenge for the government to improve governance and put national economy back on track. As a famous economist, Dr Shahid Javaid Burki—a long observer of Pakistan's economy has recently stated "Pakistan can generate a greater bounce in its economy than India by creating better governance. It has occurred before in the country's difficult economic history and could happen again." (Improved Governance: Dawn, 12th, October 2010).

However, as a starting point, in this paper we look at closely the governance issues for the financial sector, a sector which has played a significant role till recent years in economic activity of Pakistan. Rehman, *et al.* (2010) have looked at the issue of corporate governance in Chemical and Pharmaceutical sectors of Pakistan and found that there is a significant impact of corporate governance on the shareholder's returns in pharmaceutical sector of Pakistan. Corporate governance has become an issue of global significance. The improvement of corporate governance practices is widely recognised as one of the essential elements in strengthening the foundation for the long-term economic performance of countries and corporations. In Pakistan, the first Code of Corporate Governance for Pakistan was finalised and issued by SECP in March 2002. Then it was subsequently incorporated in all the listed companies of three stock exchanges in Pakistan. In 2004, SECP took the first step to establish the Pakistan Institute of Corporate Governance in public private partnership.

According to "A Survey of Corporate Governance Practices in Pakistan, 2007", conducted by: International Finance Corporation and SECP, 92 percent respondents prepare annual "Statement of Ethics and Business Policy", 48 percent had "Vision and Mission Statement", and none of the respondents have Code of Corporate Governance. On the other hand, it was also found that 50 percent of the corporations in Pakistan did not include non-executive directors in their board of directors, 54 percent have not introduced transaction administration procedure, 53 percent have not implement a formal remuneration system, and 55 percent did not have corporate governance improvement plan. Whereas, 31 percent respondents did not identify the barriers to improve the corporate governance, 69 percent identified the barriers, 42 percent had non availability of qualified staff to implement and 21 percent did have the claim that corporate governance produces sensitive information that cannot be shared with the competitors.

Even though many studies have conducted on corporate governance issues in the non-financial sectors, a few studies examine the corporate governance issues in the banking sector [Wright, et al. (2002); Kinti, et al. (2004); Berger, et al. (2005)]. This paper focuses on corporate governance impact on financial sector of Pakistan.

#### LITERATURE REVIEW

Several empirical studies have investigated the association between corporate governance and firm performance [Yermack (1996); Claessens, *et al.* (2000); Klapper and Love (2002); Gompers, *et al.* (2003); Black, *et al.* (2003); Sanda, *et al.* (2005)], with inconclusive results. Adjaoud, *et al.* (2007) concluded that there is little evidence of a systematic relationship between the characteristics of the board. Bhagat, *et al.* (2000) and Weir, *et al.* (1999) experienced a positive relationship between corporate governance and firm performance. Albeit Eisenberg, *et al.* (1998) observed a negative relationship between them.

Corporate governance contains various aspects of complex regimes as Zingales (1998) also examines it as a comprehensively broad, multifaceted notion that is enormously relevant, while difficult to define, due to the variety of scope that it encompasses. Friend and Lang (1998) examine that shareholders, having high concentration in firms, play an important role to control and direct the management to take keen interest in benefit of the concentration group. In addition corporate governance regimes also allow shareholders to direct the management for betterment of their investment. Shleifer, et al. (1997) describe that concentration groups with large share holdings; check the manager's activities better. However, the check and balance not only causes to reduce the agency cost but also resolves the issues between managers and owners. Furthermore, Williamson (1988) examined the relationship between corporate governance and securities. Jensen (1986) seems to be quite keen to analyse how corporate governance directly or indirectly influences the capital structure and firm value. While, Driffield, et al. (2007) found that higher ownership concentration has a positive impact on capital structure and firm value. In the case of lower ownership concentration, the relationship depends upon the strictness of managerial decision making which enforce to bring change in the capital structure.

For the US market, Gompers, *et al.* (2003) analysed the relationship between corporate governance, long-term equity returns, firm value and accounting measures of performance, while Rob Bauer, *et al.* (2004) found combined relationship between corporate governance, firm value and equity returns. Substantial differences are found between the UK market and the Euro-zone markets. Many studies prove that there is no linkage between corporate governance and performance. Beth (2003) concluded that there is no impact of director independence on firm performance. Several studies have been conducted so far and still going on to examine the relationship between firm performance and corporate governance mechanisms, but the results are mixed [Kajola *et al.* (2008)]. Anthony, *et al.* (2007) observed that the sector and country has a significant effect while examining the impact of corporate governance on firm performance.

According to Maria Mahar and Thomas Anderson (2008) there are some weaknesses, strengths and economic implications associated with corporate governance systems. It is widely believed that good corporate governance is an important factor in

improving the value of a firm in both developing and developed financial markets. However, the relationship between corporate governance and the value of a firm differs in emerging and mature financial markets due to disparate corporate governance structures in these markets resulting from dissimilar social, economic and regulatory conditions in these countries. There is a need to understand the differences which affect the value of a firm for academic investigations, financial and management practices and public regulation of corporations and markets. The variables used by Kashif Rashid (2008): price to book value ratio, market capitalisation, gearing ratio, return on total assets, shareholder's concentration (agency cost), CEO duality, board size, and judicial and regulatory authority efficiency. Burki and Ahmad (2007) explored the changes of corporate governance in Pakistan's banking sector and its impact on their efficiencies.

For measuring corporate governance different variables are used by the researchers such as Board Size, Board Independence, Board meeting, Ownership structure, Family Ownership and Dual role of CEO. A widely debated corporate governance issue is whether the two most important positions in a company—the Chairman of the Board and the CEO—should be held by two different individuals (a dual leadership structure) or one person may be assigned both portfolios (a unitary leadership structure).

Many studies addressed the CEO duality-performance relationship; with inconsistent results [Boyd (1994)]. There is only weak evidence that duality status affects long-term performance, after controlling the other factors that might impact the performance. [Baliga, et al. (1995)]. Berg, et al. (1978) and Brickley, et al. (1997) concluded that there is a chance of agency cost when CEO performs dual role. Therefore, the separation of the two positions enhances shareholder value. Fama, et al. (1983) also argued that concentration of decision management and decision control in one individual reduces a board's effectiveness in monitoring top management. For example, when a CEO doubles as board chairman, this results in conflict of interests and increases agency costs.

A number of empirical studies have been conducted in the US to measure the impact of director independence and corporate performance. Some researchers found a direct evidence of a relationship between board composition in terms of independence and corporate performance. Kesner (1987), studying Fortune 500 companies found a positive and significant correlation between proportion of inside directors and two indicators of performance: profit margin and return on assets.

Baysinger, et al. (1985) and Hambrick, et al. (2000) found evidence for the proportion of independent non-executive directors to be positively correlated with the accounting measure of performance. On the other hand, studies by Klein (1998), Bhagat, et al. (1997), and Hermalin, et al. (1991) experienced a high proportion of independent directors does not predict a better future accounting performance. Using accounting measures Agrawal, et al. (1999) observed a negative relationship between board independence and firm's performance. Jeffrey, et al. (1990) found no evidence in favour of outside directors to enhance the firm performance.

For a better performance of a corporation it is necessary to monitor the operations of the firm regularly, it can be done by increasing the board meetings in a given year. The frequency of board meeting is an important dimension of board operations [Nikos (1999)]. He found the annual number of board meetings is inversely related to firm value.

When independent from management, the Chairman can play a pivotal role in giving directors (particularly non-executive directors) a strong voice in setting agendas of Board meetings, deciding on executive compensation and encouraging meaningful discussions in Board meetings.

Sanda, et al. (2005) and David, et al. (1996) found a positive relationship between small-sized boards and corporate performance. Board size is found to be a positively correlated with firm value in between-firms tests, and changes in board size are found to be positively associated with annual stock returns [Mak and Kusnadi (2005)]. Small board of directors is more effective [Yermack (1996)]. Holthausen and Larcker (1993b) fail to find consistence evidence of an association between board size and company performance.

Jiang (2004) explored that an ownership structure and firm performance can be positive or negative relationship depending upon the sectors and time period. Jensen, *et al.* (2004) specifically identified that "the fraction of the equity held by the manager" as a fundamental to ownership structure. This same rationale has been applied to board members as well [Dalton, *et al.* (2003)]. Officers and directors, in various combinations, constitute inside equity holders [Bethel, *et al.* (1993)]. Dong-Sung, *et al.* (2007) concluded that it is not important in case of Korean firms that who is CEO, but it is matter a lot that who the large shareholders. As large is the shareholder ownership it influences more on corporate performance. But in case of managerial ownership, it does not make any impact on firm performance. Inside equity holders are mainly CEOs, officers, or directors, Demsetz (1983) and Fama, *et al.* (1983) suggested that there is a positive relationship between an inside ownership and corporate performance. Dan (2003) results illustrated relatively low relationships between various categories of equity concentration and multiple indicators of financial performance.

Shahid, et al. (2004) concluded that the family control have positive effect on firm performance. Miller, et al. (2007) confirmed the difficulty of attributing superior performance to a particular governance variable. Older firms are generally family-controlled, dispelling the notion that ownership becomes dispersed over time. The positive abnormal returns are greater for family controlled firms [Walid, et al. (2006)]. Significant corporate wealth in East Asia is concentrated among a few families [Stijn, et al. (2000)]. Pakistani market is also characterised with the concept of dominance of family business where they developed as group and their performance is distinguish from the firms which are not under any group as observed in Japan. [Nishat, et al. (2004)].

# HISTORY OF BANKING SECTOR AND CORPORATE GOVERNANCE IN PAKISTAN

Over the past two decades, financial sector in Pakistan had undergone a phenomenon changes. The transformation is taken place by introducing financial reforms in this country. These financial reforms play a significant role in the growth of this sector. Privatisation, restructuring of state owned banks, merger and acquisitions of private and foreign banks and introduction of Islamic banks have changed the governance structure of banking sector substantially. Before these reforms, financial sector in Pakistan mainly considered as a government sector. More than 90 percent market share was owned by state owned banks. These banks served as a tool to implement the government

development strategy. In 1972, all commercial banks had been nationalised expect few foreign banks. These foreign banks could not expand their operations due to strong regulations. These banks were used to give credit to the preferred sectors of the economy and also loans were given on the political basis. Initially, the arrangement gave good results but it did not sustain longer. The inefficiency of the banking sector observed shortly due to bad and influential governance by the government authorities. The proportion of non- performing loans were increasing day by day which results in high default rates of state owned banks.

The situation was realised shortly and new financial reforms introduced by State Bank of Pakistan in early 1990. The objective of these reforms was to strengthen the financial institutions by adopting the liberalisation policy in prudential regulations. The primary justification to introduce these reforms has been the potential to eliminate systematic sources of inefficiencies in the banking sector. Not only the inefficiencies but also to improve the governance structure of this sector.

In First part of these liberalisations and reforms, ten new private banks were permitted to start their operation in early 1990s. Apart from domestic private banks, three foreign banks were also permitted to start their operation in the same period. As a part of these reforms, the control on opening new bank branches by private and foreign banks was also lifted. At the same time, privatisation of state owned banks also took place by selling 26 percent shares of Muslim Commercial Banks to the private sector, 50 percent to the general public and remaining 24 percent also sold in 2001-02. Similarly, the privatisation of ABL, UBL and HBL were also taken place. Mass privatisation of state owned banks led to their market share down to 20 percent in 2005 as compared to 70 percent in 1990.

Secondly, state owned banks had also undergone through huge structural changes and downsizing. A fund was provided by the World Bank to state owned bank for their restructuring and downsizing in 1997. A large number of employees were voluntarily resigned from the banks under the golden shake hand scheme. Also, number of branches of state owned banks which were not performing well was also closed down.

Finally, the governance of banking sector in Pakistan was influenced by merger and acquisitions of some private and foreign banks. New policy introduced by State Bank of Pakistan has also encouraged merger and acquisition of small and struggling private and foreign banks by their financially superior counterparts. As a result, in a period of five years from 2000–2005, 12 banks are merged and acquired out of which nine foreign banks are acquired by the domestic private banks.

During this period, Islamic banking are also introduced by private and foreign banks in Pakistan. Initially, few Islamic banks are operated with a very little market share. But in very short period of time Islamic banking assets reaches to 411 billion with a massive growth rate of 6.1 percent. The investors are willing to invest in Islamic Banks rather than the conventional banks due to its strong governance structure. Pakistan has adopted an unusual three-tier *Shari'a-compliance* structure to ensure "deep and extensive" supervision of *Shari'a compliance*. The structure consists of the following components; (1) internal *Shari'a* advisers for Islamic banks, (2) a national *Shari'a-compliance* inspection unit, and (3) a national *Shari'a* advisory board established by the State Bank of Pakistan, the central bank [Akhtar (2006)].

The banking sector in Pakistan enjoyed healthy returns and achieved high growth after making necessary adjustment in their corporate governance structure. More liberal but concerned governance structure is established in this sector. No more political influence, corruption and unnecessary control of government are there. This strong corporate governance structure protects the right of shareholder's which enhances the confidence of external investor.

## METHODOLOGY AND VARIABLE CONSTRUCTIONS

The performance of conventional and Islamic banks can be compared by their accounting returns and efficiencies. The analysis is conducted in two parts in first part the study makes a comparison between the average return on equity, return on assets, technical efficiency, allocative efficiency and cost efficiency of both segments. In second part, the impact of macroeconomic and corporate governance variables is observed on the performance of conventional and Islamic banks by using multiple regression models.

The annual returns on equity and returns on asset are collected from the financial statements of all conventional and Islamic banks for the period of 2003–2009. The selection of sample period is very critical because before 2003 there were no existence of Islamic banking in Pakistan. This study includes only those conventional banks who are not dealing in Islamic operations. The annual returns of all non Islamic conventional and Islamic banks are collected for the said sample period. By doing this, a cross sectional data stream is formed. The average returns of non Islamic conventional and Islamic banks are calculated and compared with independent t-sample test and find out any significance difference between them. The efficiencies of the selected sample banks are estimated by using the Data Envelopment Analysis for the same sample period. Deposits and net assets are taken as input variables while loans and advances and net investment as output variable for the purpose of estimating efficiencies of the banks.

In second part of the analysis, the impact of macroeconomic and corporate governance variables on the performance of these banks is studied by applying multiple regression models.

For This purpose, GDP growth rates and annual interest rates are collected from State Bank Pakistan as two macroeconomic variables for the period of 2003–2009. The corporate governance variable is added as a dummy variable in the models which indicates the presence of Shari'a Board in the bank. Following are the suggested models for this study.

$$\begin{aligned} & \text{Model} - 1 & ROE = \alpha_1 + \beta_1 GDP(G) + \gamma_1 INT + \epsilon_1 CG + \in \\ & \text{Model} - 2 & ROA = \alpha_2 + \beta_2 GDP(G) + \gamma_2 INT + \epsilon_2 CG + \in \\ & \text{Model} - 3 & TE = \alpha_3 + \beta_2 GDP(G) + \gamma_3 INT + \epsilon_3 CG + \in \\ & \text{Model} - 4 & AE = \alpha_4 + \beta_4 GDP(G) + \gamma_4 INT + \epsilon_4 CG + \in \\ & \text{Model} - 5 & CE = \alpha_5 + \beta_5 GDP(G) + \gamma_5 INT + \epsilon_5 CG + \in \end{aligned}$$

Average Cost Efficiency

	<b>Dependent Variables</b>	Inde	pendent Variable
--	----------------------------	------	------------------

= CE

Average Return on Equity	=	ROE	GDP Growth Rate	=	GDP(G)
Average Return on Asset	=	ROA	Annual Interest Rate	=	INT
Average Technical Efficiency	=	TE	Corporate Governance	=	CG
Average Allocative Efficiency	=	AE			

## **RESULTS AND ANALYSIS**

In the first part of analysis, average returns of equity and returns of assets are compared for conventional and Islamic banks of Pakistan.

Table 1

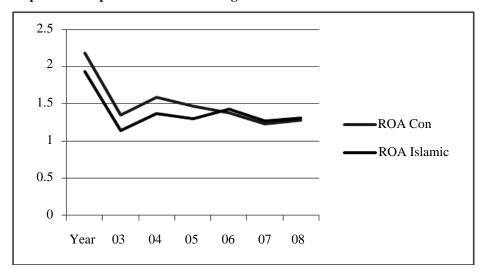
Comparison of Means of Performance Variables of Conventional and Islamic Banks

	Convention	onal Banks	Islamic	Banks		
Items	Mean	SD	Mean	SD	t-Stat	P-Value
ROA	1.50	0.32	1.39	0.25	0.67	0.51
ROE	20.89	4.77	13.34	2.03	3.85	0.00***
TE	0.85	0.04	0.65	0.14	3.56	0.00***
ΑE	0.52	0.18	0.58	0.17	(0.70)	0.50
CE	0.53	0.14	0.51	0.09	0.29	0.77

*Note:* \*\*\*Significant at 1, 5 and 10 percent of significance.

The results show that the average return on asset for conventional banks is 1.50 whereas the average return on asset for Islamic banks is 1.39. The p-value shows that there is no significant difference in average return on asset between conventional and Islamic banks.

Graph 1-1. Comparison between Average ROA of Conventional and Islamic Banks

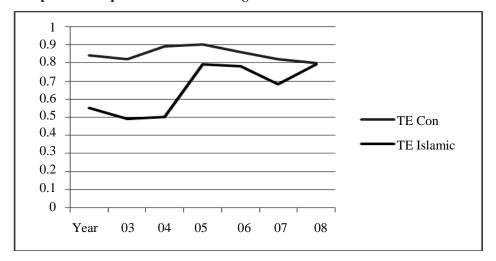


The average return on equity for conventional banks is 20.89 while for Islamic banks it is 13.34. The p-value of average return on equity is highly significant at 1, 5 and 10 percent level of significance. As show in graph 1-2, the trend of average return on equity is declining in later for both segments.

ROE Con **ROE** Islamic Year 

Graph 1-2. Comparison between Average ROE of Conventional and Islamic Banks

The average technical efficiency of conventional banks is 0.85 which is very much close with the world average banking efficiency i.e., 0.86. In case of Islamic banks average technical efficiency, it is 0.65. The p-value indicates that there is a highly significant difference between average technical efficiency of conventional and Islamic banks. The following graph shows the average technical efficiencies of conventional and Islamic banks over the sample period. It is clearly shown here that in the initial years Islamic banks technical efficiency was far behind as compared to conventional banks but in later years the Islamic banks technical efficiency approaches to conventional banks efficiency.



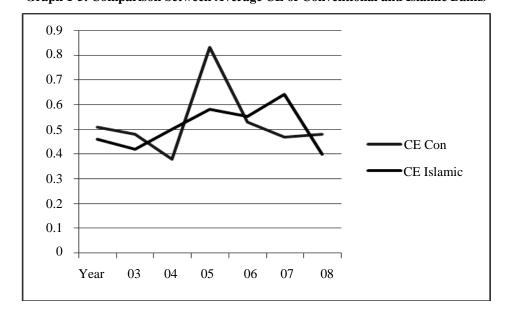
Graph 1-3. Comparison between Average TE of Conventional and Islamic Banks

The average allocative efficiency of Islamic banks is 0.58 while for conventional banks it is 0.52. The p-value shows that there is no significant difference between average allocative efficiency of conventional and Islamic banks.

1 0.9 0.8 0.7 0.6 0.5 AE Con 0.4 AE Islamic 0.3 0.2 0.1 0 03 04 05 06 07 08 Year

Graph 1-4. Comparison between Average AE of Conventional and Islamic Banks

In case of cost efficiency, the average score for Islamic banks is 0.51 whereas for conventional banks it is 0.53. The test of significance shows that there is no significant difference between average score of cost efficiencies of Islamic and conventional banks.



Graph 1-5. Comparison between Average CE of Conventional and Islamic Banks

In second part of analysis, multiple regression models are applied to estimate the impact of macroeconomic and corporate governance variables on the performance of conventional and Islamic banks. For this purpose, five multiple regression models are constructed which cover two accounting performance indicators, return on equity and return on assets and three efficiency performance indicators such as technical efficiency, allocative efficiency and cost efficiency.

Table 2

Multiple Regression Analysis

	R square	Test Statistics	P-Value	Durban Watson	Standard Error
Model - 1 ROE					
Overall Model	0.62	5.46	(0.01**)	1.03	3.69
Growth Rate		-0.362	258 (.72)		0.71
Interest Rate		-1.17	647 (0.27)		0.55
Corporate Governance		-3.8	-7.54 (0.00***)		1.97
Model - 2 ROA					
Overall Model	0.24	1.04	0.417	2.37	0.28
Growth Rate		-0.973	-0.053 (0.35)		0.06
Interest Rate		-1.610	068 (0.14)		0.04
Corporate Governance		-0.689	104 (0.51)		0.15
Model - 3 TE					
Overall Model	0.73	8.85	(0.00***)	1.15	0.08
Growth Rate		1.84	.030 (0.09*)		0.02
Interest Rate		2.78	035 (0.02**)		0.01
Corporate Governance		-4.3	19 (0.00***)		0.05
Model - 4 AE					
Overall Model	0.38	2.06	(0.17)	2.39	0.15
Growth Rate		0.97	.03 (0.35)		0.03
Interest Rate		2.21	.51 (0.05*)		0.02
Corporate Governance		0.797	.066 (0.44)		0.08
Model - 5 CE					
Overall Model	0.13	0.5	(0.69)	2.69	0.12
Growth Rate		0.878	.021 (.40)		0.02
Interest Rate		1.18	.022 (0.26)		0.02
Corporate Governance		-0.287	019 (0.78)		0.07

Note: \*Significant at 10 percent level of significance.

The results show that the model 1 is highly significant at 1, 5 and 10 percent level of significance.  $R^2$  for model 1 is 0.62 and standard error is 3.69 percent. The coefficients of GDP growth rate and interest rates are -.258 and -.647 respectively and both are insignificant. The coefficient of corporate governance is -7.54 and it is highly significant at 1, 5 and 10 percent level of significance. This means the presence of Shari'a board in governing body of a bank affects the return on equity of the banks.

In model 2,  $R^2$  is 0.24 and standard error is 0.28 percent. The overall model is insignificant. The coefficients of GDP growth rate, interest rate and corporate governance variables are -.05, -.068 and -.104 respectively. All the coefficients of independent variables are insignificant in model 2.

Similarly, the overall model 4 and 5 are also insignificant. The result suggests that there is no impact of macroeconomic and corporate governance on allocative and cost

<sup>\*\*</sup>Significant at 5 percent and 10 percent level of significance.

<sup>\*\*\*</sup>Significant at 1 percent, 5 percent and 10 percent level of significance.

efficiencies of conventional and Islamic banks. In model 4, the coefficient of interest rate is 0.51 and is significant at 10 percent level of significance.

The results of model 3 suggest that the overall model is highly significant at 1, 5 and 10 percent level of significance. The R<sup>2</sup> and standard error of model 3 are 0.73 and 0.08 respectively. The coefficient of GDP growth rate is 0.03 and significant at 10 percent level of significance. The coefficient of interest rate is -.035 and it is significant at 5 and 10 percent level of significance. While the coefficient of corporate governance variable is -0.19 and it is highly significant at 1, 5 and 10 percent level of significance.

## **CONCLUSION**

When an investor feels himself more secure, he will invest more. For making the firm more profitable, one should protect the rights of the investor. This can only be happen if the firm has strong corporate governance structure. In this case, banking sector in Pakistan was influenced by the government authorities with weak governance which results in a low performing sector, but after making the necessary changes in the governance structure the very sector evident a phenomenon growth and high returns in it. We believe there are still some gaps left in the governance structure of the banking sector in Pakistan, but these gaps will fill up by the Islamic Banks due to their more reliable governance structure.

The results of this study suggest that there is a significant role of corporate governance in the performance of banking sector of Pakistan either it is conventional or Islamic. There is a clear indication that the presence of Shari'a board affects the return on equity and technical efficiency of banking sector. This is a preliminary level effort in this regard. The study can be extended by adding more complex variables of corporate governance and observe their influences on the performance of banking sector in Pakistan.

#### REFERENCES

- Adjaoud, Zeghal and Andaleeb (2007) The Effect of Board's Quality on Performance. A Study of Canadian Firms Blackwell Publishing Ltd. 15:4.
- Agrawal, A. and C. Knoeber (1996) Firm Performance and Mechanisms to Control Agency Problems between Managers and Shareholders. *Journal of Financial and Quantitative Analysis* 31:3, 377–397.
- Akhtar, Shamshad (2006) Syariah Compliant Corporate Governance. Keynote address by the Governor of the State Bank of Pakistan at the Annual Corporate Governance Conference, Dubai, United Arab Emirates.
- Anita, M. Mcgahan and Michael E. Porter (1997) How Much Does Industry Matter Really? *Strategic Management Journal* 18, 15–30.
- Anthony, Kyereboah and Coleman (2007) Corporate Governance and Shareholder Value Maximisation: An African Perspective. *African Development Review* 19:2, 350–367.
- Baliga, B. Ram, R. Charles Moyer and Ramesh S. Rao (1995) CEO Duality and Firm Performance: What's the Fuss? (Research Article).
- Baysinger, B. D. and H. N. Butler (1985) Corporate Governance and the Board of Directors: Performance Effects of Changes in Board Composition. *Journal of Law, Economics, and Organisations* 1:1, 101–124.

- Berg, S. V. and S. R. Smith (1978) CEO and Board Chairman: A Quantitative Study of Dual versus Unitary Board Leadership. Directors and Boards, Spring, pp. 34–39.
- Berger, A. N., G. R. G. Clarke, R. Cull, L. Klapper, and G. F. Udell (2005) Corporate Governance and Bank Performance: A Joint Analysis of Statics, Selection, and Dynamic Effects of Domestic, Foreign and State Ownership. *Journal of Baking and Finance* 29, 2179–2221.
- Beth Young (2003) Corporate Governance and Firm Performance: Is There a Relationship? *Ivey Business Journal* 68:1, 1–5.
- Bethel, J. E. and J. Liebeskind (1993) The Effects of Ownership Structure on Corporate Restructuring. *Strategic Management Journal* 14, 15–31.
- Bhagat, S and B. Black (1997) Do Independent Directors Matter? Columbia University. (Working Paper).
- Bhagat, S. and B. Black (2000) Indépendance du conseil d'administration et performance corporative. *Gouvernance Revue Internationale* 1, 68–95.
- Bhagat, S. and B. Black (2002) The Non-Correlation between Board Independence and Long-term Firm Performance. *Journal of Corporation Law* 27:2, 231–73.
- Black, B., H. Jang, and W. Kim (2003) Does Corporate Governance Affect Firm Value? Stanford Law School. (Working Paper 327).
- Boyd, Brian K. (1994) Board Control and CEO Compensation. *Strategic Management Journal* 15, 335–344.
- Brickley, J. A., J. L. Coles and G. Jarrell (1997) Leadership Structure: Separating the CEO and Chairman of the Board. *Journal of Corporate Finance* 3:3, 189–220.
- Burki, A. and S. Ahmad (2007) Corporate Governance Changes in Pakistan's Banking Sector: Is there a Performance Effect? Center for Management and Economic Research. (Working Paper No. 07–59).
- Claessens, S., S. Djankov, and L. Larry (2000) The Separation of Ownership and Control in East Asian Corporations. *Journal of Financial Economics* 58, 81–112.
- Dan, R. Dalton, Catherine M. Daily, S. Trevis Certo, and Rungpen Roengpitya (2003) Meta-analyses of Financial Performance and Equity: Fusion or Confusion? *Academy of Management Journal* 46:1, 13–26.
- Danny, Miller, Isabelle Le Breton-Miller, Richard H. Lester, and Albert A. Cannella Jr. (2007) Are Family Firms Really Superior Performers? *Journal of Corporate Finance* 13:5, 829–858Z.
- David Yermack (1996) Higher Market Valuation of Companies with a Small Board of Directors. *Journal of Financial Economics* 40, 185–211.
- Demsetz, H. (1983) The Structure of Ownership and the Theory of the Firm. *Journal of Law and Economics* 26:2, 375–390.
- Dong-Sung, Cho and Jootae Kim (2007) Outside Directors, Ownership Structure and Firm Profitability in Korea. Journal Compilation Blackwell Publishing Ltd. 15.
- Driffield, N., V. Mahambare, and S. Pal (2007) How Does Ownership Structure Affect Capital Structure and Firm value? *Economics of Transition* 15. 535–573.
- Eisenberg, T., S. Sundgren, and M. Wells (1998) Larger Board Size and Decreasing Firm Value in Small Firms. *Journal of Financial Economics* 48, 35–54.
- Fama, E. F. and M. C. Jensen (1983) Agency Problems and Residual Claims. *Journal of Law and Economics* 26, 327–49.

- Fama, E. F. and M. Jensen (1983) Separation of Ownership and Control. *Journal of Law and Economics* 26:2, 301–325.
- Friend, I. and I. Lang (1988) An Empirical Test of the Impact of Managerial Self-Interest on Corporate Capital Structure. *Journal of Finance* 43, 271–281.
- Gompers, A., J. L. Ishii, and A. Metrick (2003) Corporate Governance and Equity Prices. *Quarterly Journal of Economics* 118, 107–55.
- Hambrick, Donald C. and Eric M. Jackson (2000) Ownership Structure, Boards and Directors. Paper presented at the August 2000 meeting of the Academy of Management, Toronto.
- Hermalin, B. and M. Weisbach (1991) The Effects of Board Composition and Direct Incentives on Firm Performance. *Financial Management* 20:4, 101–112.
- Holthausen, Robert W. and David F. Larker (1993b) Organisastional Structural and Firm Performance. (Wharton School, University of Pennsylvania Philadelphia, PA). (Unpublished Manuscript).
- Ibrahim, Q., R. Rehman, and A. Raoof (2010) Role of Corporate Governance in Firm Performance: A Comparative Study between Chemical and Pharmaceutical Sectors of Pakistan. *International Research Journal of Finance and Economics* 50.
- Jeffrey, G. Wyatt and Stuart Rosenstein (1990) *Journal of Financial Economics* 26:2, 175–191.
- Jensen, M. G. and W. H. Meckling (1976) Theory of the Firm: Managerial Behaviour, Agency Costs and Ownership Structure. *Journal of Financial Economics* 3, 305–360.
- Kajola, and O. Sunday (2008) Corporate Governance and Firm Performance: The Case of Nigerian Listed Firms. European Journal of Economics, Finance and Administrative Sciences ISSN 1450–2887 Issue 14.
- Kesner, I. (1987) Director's Stock Ownership and Organisational Performance: An Investigation of Fortune 500 Companies. *Journal of Management* 13:3, 499–599.
- Kini, O., W. Kracaw and S. Mian (2004) The Nature of Discipline by Corporate Takeovers. *Journal of Finance* 59, 1511–1552.
- Klapper, L. F. and I. Love (2002) Corporate Governance, Investor Protection and Performance in Emerging Markets. (World Bank Policy Research Paper No. 2818).
- Klein, A. (1998) Firm Performance and Board Committee Structure. *Journal of Law and Economics* 41:1, 275–299.
- Mahar, M. and T. Andersson (2008) Corporate Governance: Effects on Firm Performance and Economic Growth. *Contemporary Accounting Research* 25, 351–405.
- Mak, Y. T. and Yuanto Kusnadi (2005) Size Really Matters: Further Evidence on the Negative Relationship Between Board Size and Firm Value. *Pacific-Basin Finance Journal* 13:3, 301–318.
- Michael J. Bennett (2010) Does Ownership Structure Affect Corporate Performance? Evidence from the Market for Asset Sales. *Journal of Corporate Governance* 9:1&2.
- Nafis, Alam, and Bala Shanmugan (2007) Strong Regulatory Framework: A Vital Tool for Islamic Banking. *Islamic Finance News* 4:5.
- Nikos, Vafeas (1999) Board Meeting Frequency and Firm Performance. *Journal of Financial Economics* 53:1, 113–142.
- Ping, Jiang (2004) The Relationship Between Ownership Structure and Firm Performance: an Empirical Analysis over Heilongjiang Listed Companies. *Nature and Science* 2:4.

- Rashid, K. (2008) A Comparison of Corporate Governance and Firm Performance in Developing (Malaysia) and Developed (Australia) Financial Markets.
- Rob, Bauer, Nadja Guenster, and Roge'r Otten (2004) Empirical Evidence on Corporate Governance in Europe: The Effect on Stock Returns, Firm Value and Performance. *Journal of Asset Management* 5:2, 91–104.
- Rumelt, R. P. (1991) How Much Does Industry Matter? Strategic Management Journal 12:3, 167–185.
- Saeed, K. A. (2010) Corporate Governance. Business Recorder, September.
- Sanda, A. U., A. S, Mikailu, and T. Garba (2005) Corporate Governance Mechanisms and Firm Financial Performance in Nigeria. (AERC Research Paper 149).
- Schmalensee, R. (1985) Do Markets Differ Much? *American Economic Review* 75:3, 341–351.
- Shahid, Raza Mir and Mohammed Nishat (2004) Corporate Governance Structure and Firm Performance in Pakistan: An Empirical Study, Institute of Business Administration (IBA), Karachi. (Unpublished Article).
- Shleifer, A. and R. Vishny (1997) A Survey of Corporate Governance. *Journal of Finance* 52, 737–783.
- Stanley, Mark (2008) Implementing Corporate Governance for Islamic Finance. *Finance Network* (22 January): www.financenetwerk.nl/files/articles/90.pdf.
- Stijn, Claessens, Simeon Djankov-, and Larry H. P. Lang (2000) The Separation of Ownership and Control in East Asian Corporations. *Journal of Financial Economics* 58:1-2, 81–112.
- Walid, Ben-Amar and Paul Andre (2006) Separation of Ownership from Control and Acquiring Firm Performance: The Case of Family Ownership in Canada. *Journal of Business Finance and Accounting* 33:3&4, 517–543.
- Weir, C. and D. Laing (1999) The Governance-Performance Relationship: The Effects of Cadbury Compliance on UK Quoted Companies. European Accounting Association Conference, Bordeaux.
- Williamson, O. E. (1988) Corporate Finance and Corporate Governance. *Journal of Finance* 43, 567–591.
- Wright, P., M. Kroll, A. Lado, and B. Van Ness (2002) The Structure of Ownership and Corporate Acquisition Strategies. *Strategic Management Journal* 23, 41–53.
- Yermack, D. (1996) Higher Market Valuation of Companies with a Small Board of Directors. *Journal of Financial Economics* 40, 185–211.